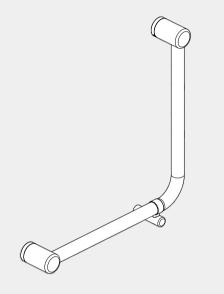
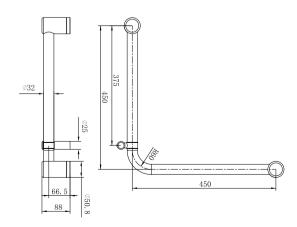
Mecca Care 32mm Ambulant 90 Degree Bent Tube Grab Rail 450X450MM



Drawing



Specifications

SKU NRCR3290d

Warning:

Finish

Chrome NRCR3290dCH

NRCR3290dMB

Matte Black

These rails are designed to be mounted onto wall studs or masonry walls I hese rais are designed to be mounted onto wall studs or masonry walls. Installation is recommended to be completed by qualified trades person who complies with the AS 1428.1-2009 design for access and mobility standard. It is recommended rail location is determined by a qualified occupational therapist or trained professional to the AS 1428.1-2009 standard. Correct installation is required to ensure safe, long term operation. Incorrect mounting can result in reduced capacity of the rail which can result in injury to user and damage to the wall.

Gun Metal NRCR3290dGM

Brushed Gold

NRCR3290dBG

Features

1. Australian owned and designed 2. Sizes: 45 / 90 degree as standard.

- 3. Can be mounted on left or right hand side 4. Optional add on toilet roll holder attaches to the 32mm rail

l\lern

3. Modular design, the rail to be mounted horizontally,

- vertically or at any angle and cut down to suit your bathroom. 5. 150kg capacity for all 25mm and 32mm diameter grab rails.
- 6.32mm diameter rails are approved for standard AS1428.1
- requirements in DDA bathrooms

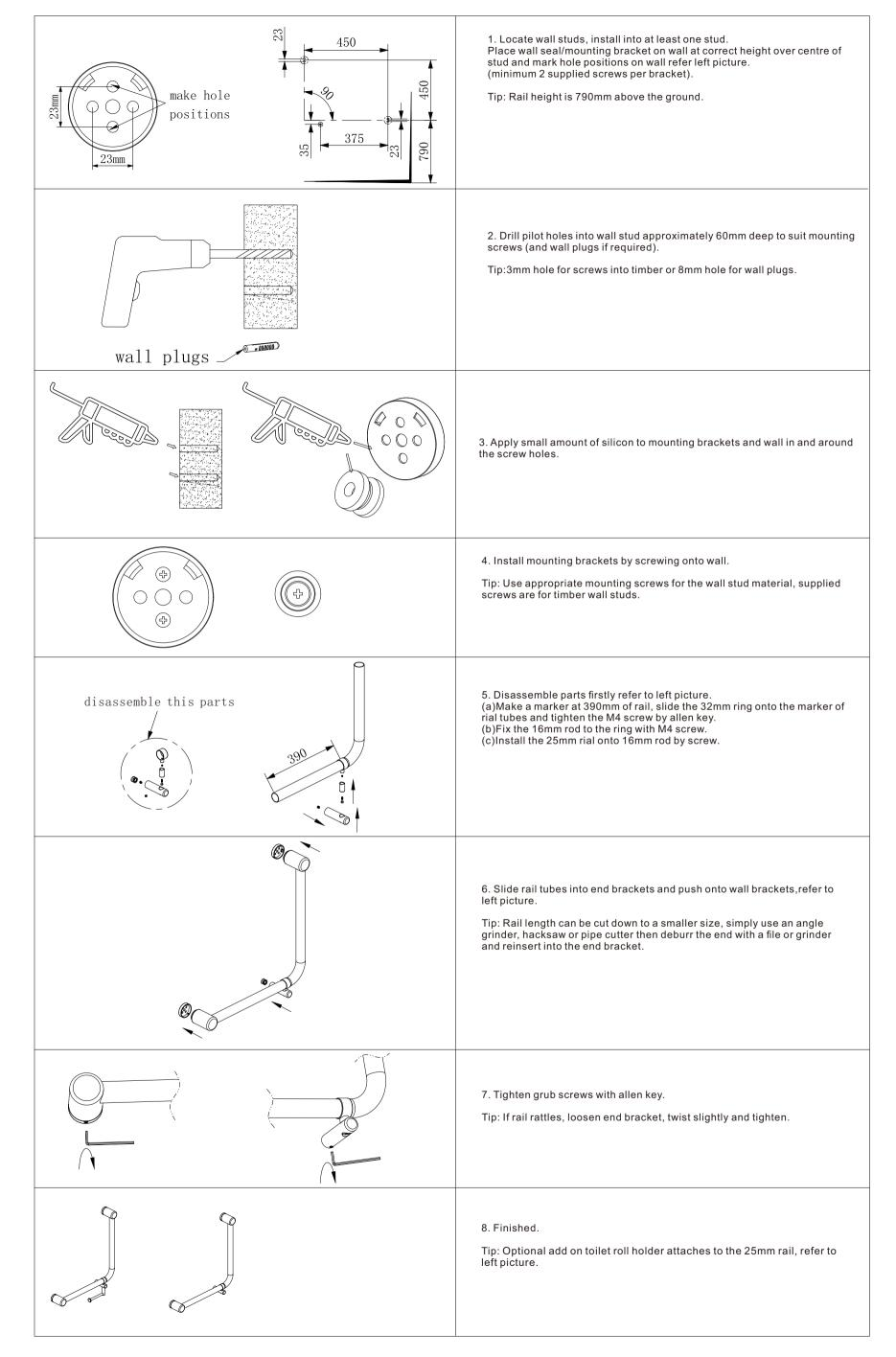
7. Gun metal, brushed gold and brushed bronze colours are PVD coated for long term durability

> Brushed Bronze NRCR3290dBZ Brushed Nickel

NRCR3290dBN

*Dimensions are nominal measurements only.

Installation Instruction



www.nerotapware.com.au

Mecca Care 32mm Ambulant 90 Degree Bent Tube Grab Rail 450X450MM - Manual

Nero

info@nerotapware.com.au nerotapware.com.au 11-13 Buontempo Road Carrum Downs Vic 3201





