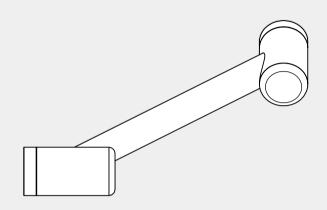
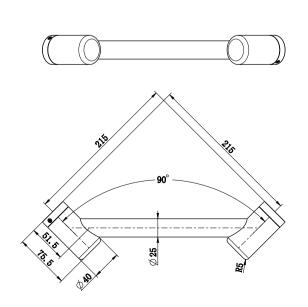
Mecca Care 25mm Footrest Corner Grab Rail 215mm



Drawing



Specifications

SKU NRCR2508w

Warning:

Finish

Chrome NRCR2508wCH

NRCR2508wMB

Matte Black

These rails are designed to be mounted onto wall studs or masonry walls. Installation is recommended to be completed by qualified trades person who complies with the AS 1428.1-2009 design for access and mobility standard. It is recommended rail location is determined by a qualified occupational therapist or trained professional to the AS 1428.1-2009 standard. Correct installation is required to ensure safe, long term operation. Incorrect mounting can result in reduced capacity of the rail which can result in injury to user and damage to the wall.

> Gun Metal NRCR2508wGM


Brushed Gold

NRCR2508wBG

٩

Features

1. Australian owned and designed.



Brushed Nickel

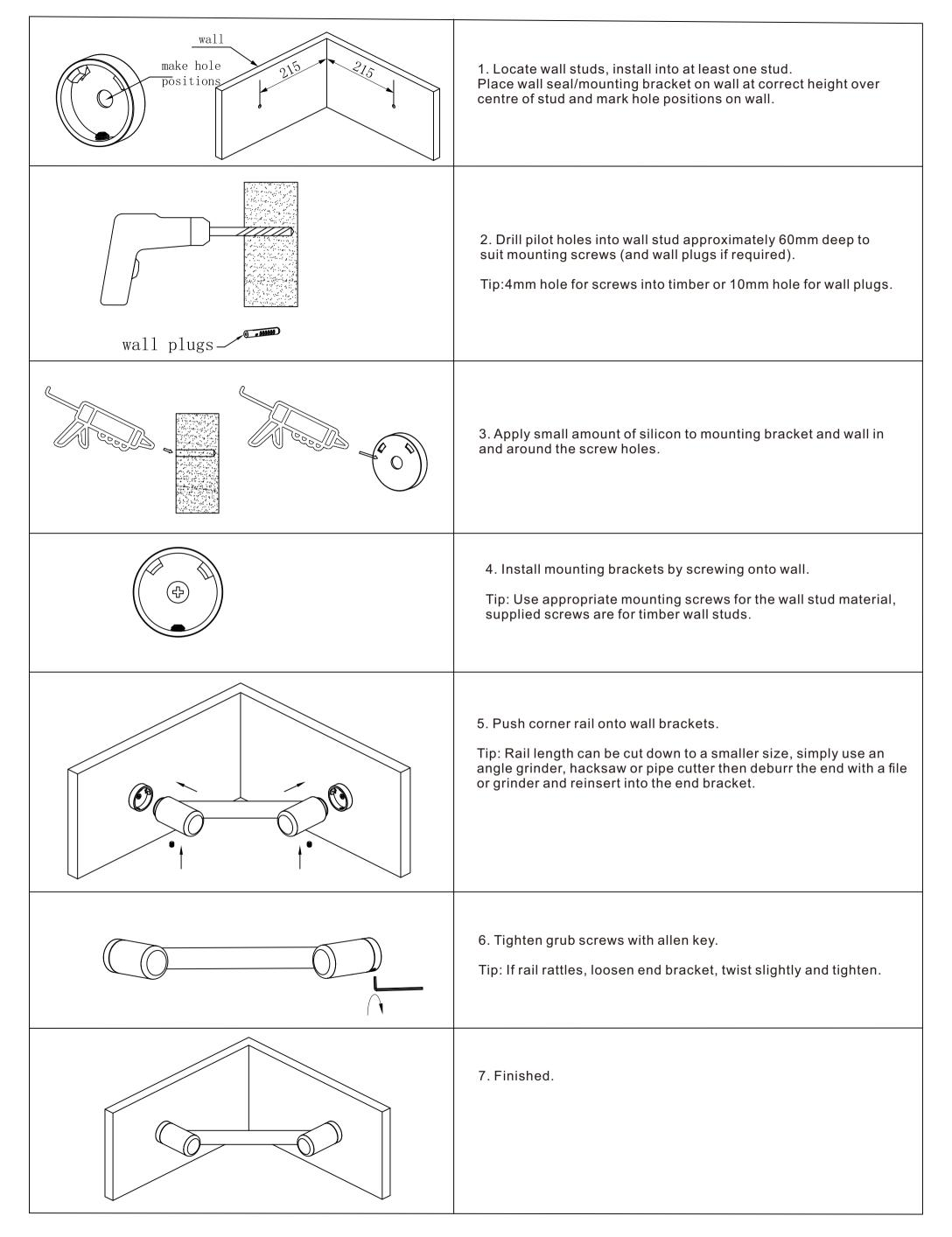
NRCR2508wBN

2. The corner rail can be mounted at waist height as a grab rail

*Dimensions are nominal measurements only.

Nero

Installation Instruction



www.nerotapware.com.au

Mecca Care 25mm Footrest Corner Grab Rail 215mm - Manual

Nero

info@nerotapware.com.au nerotapware.com.au 11-13 Buontempo Road Carrum Downs Vic 3201





