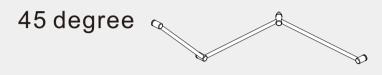
Mecca Care 32mm DDA Grab Rail Set 45/90 Degree Continuous

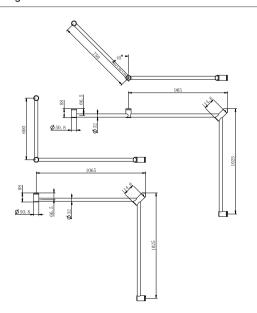






Versions:202401

Drawing



Warning:

These rails are designed to be mounted onto wall studs or masonry walls. Installation is recommended to be completed by qualified trades person who complies with the AS 1428.1-2009 design for access and mobility standard. It is recommended rail location is determined by a qualified occupational therapist or trained professional to the AS 1428.1-2009 standard. Correct installation is required to ensure safe, long term operation. Incorrect mounting can result in reduced capacity of the rail which can result in injury to user and damage to the wall.

Features

- Australian owned and designed.
- 2. Sizes: 45 / 90 degree as standard.
- Can be mounted on left or right hand side.
 Optional add on toilet roll holder attaches to the 32mm rail.
- 3. Modular design, the rail to be mounted horizontally,
- vertically or at any angle and cut down to suit your bathroom.

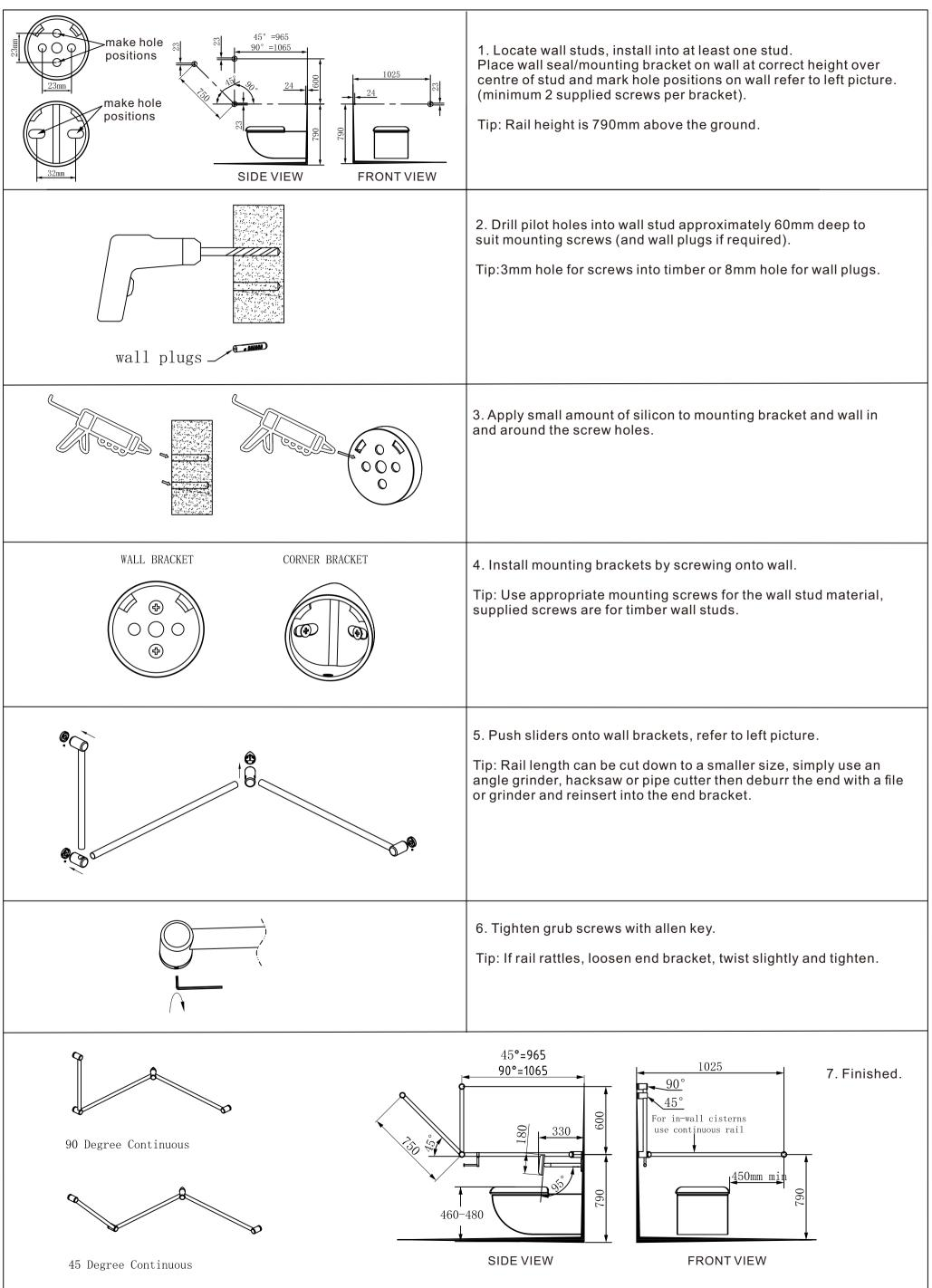
 5. 150kg capacity for all 25mm and 32mm diameter grab rails.
- 6. 32mm diameter rails are approved for standard AS1428.1 requirements in DDA bathrooms.
- 7. Gun metal, brushed gold and brushed bronze colours are PVD coated for long term durability.

Finish & SKU



^{*}Dimensions are nominal measurements only.

Installation Instruction



Nero

