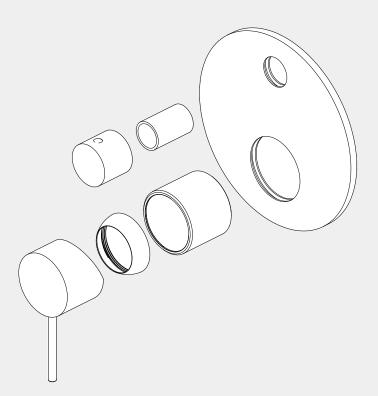
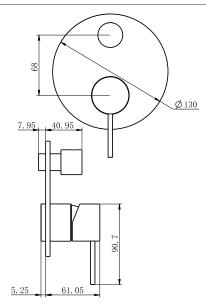
### Mecca Shower Mixer With Divertor Trim Kits Only



Versions:202401

#### Drawing



#### Specifications

Watermark License WM-060073 Temperature Rating Min 1°C-Max 75°C

Pressure Rating Min 150kpa - Max 500kpa

#### Packaging Includes

Nero

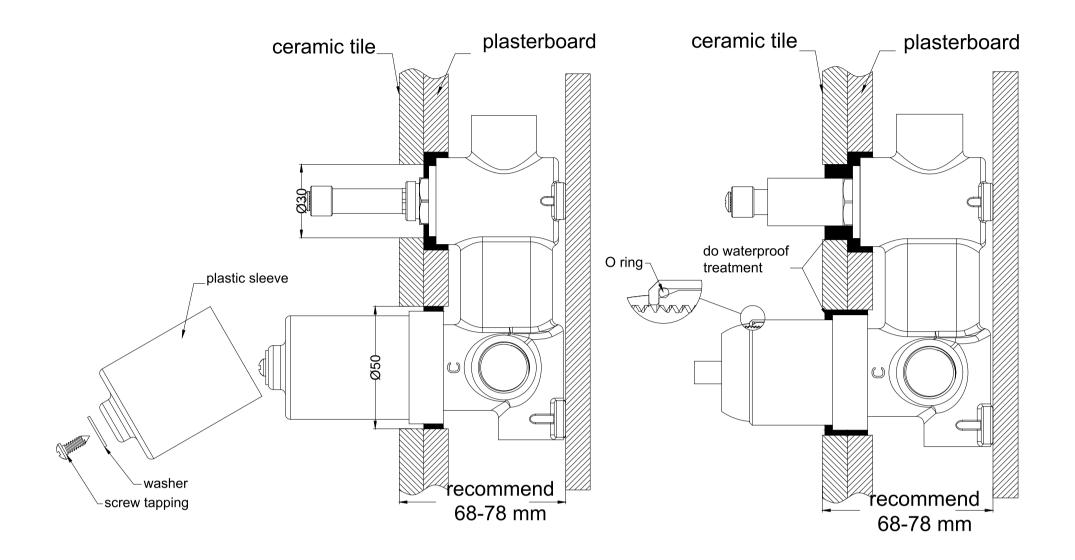
1x Plate 1x Handle 1x Knob 1x Sleeve 1x Cartridge Bell 1x Dressing Ring

#### Finish & SKU



\*Dimensions are nominal measurements only.

## **Installation Instruction For Trim Kits Only**



1.Drill a  $\varphi$ 50mm and a  $\varphi$ 30mm hole in the ceramic tile, then position it as shown

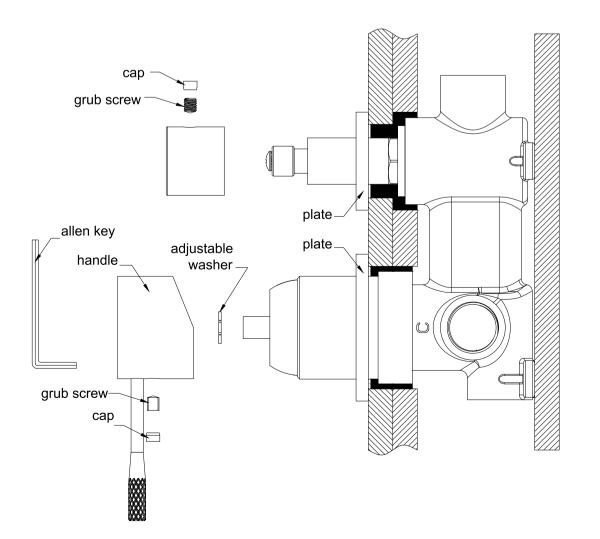
in the above diagram.

2. Undo the self-tapping screw to remove the plastic sleeve.

3. Insert the O ring to the dressing bell groove, and slide the cartridge bell onto cartridge and slide divertor dressing bell onto divertor cartridge.

4.Apply waterproof treatment to the area indicated in the diagram above.

5. Tighten up the dressing ring on the cartridge bell.



6.Slide the backplates onto body.7.Attach the washer to cartridge rod,

position the handle, tighten it with a grub screw using an Allen key, and cap the grub screw hole.

8.Put knob onto divertor cartridge, tighten it with grub screw using Allen key, and cap the grub screw hole.

www.nerotapware.com.au

# Nero

info@nerotapware.com.au nerotapware.com.au 11-13 Buontempo Road Carrum Downs Vic 3201

