
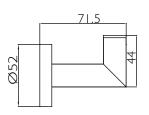
Raymor

BOSTON II INSTALLATION INSTRUCTION


TOWEL RAIL DOUBLE 650MM (7)729019 Chrome | (7)729027 Black



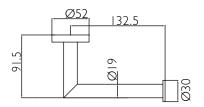
ROBE HOOK (7)729015 Chrome | (7)729023 Black



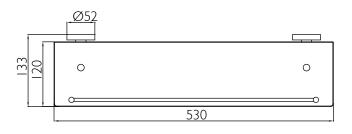
TOWEL RAIL SINGLE 650MM (7)729018 Chrome | (7)729026 Black



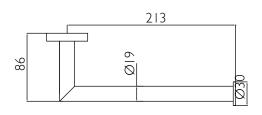
TOILET ROLL HOLDER (7)729014 Chrome | (7)729022 Black



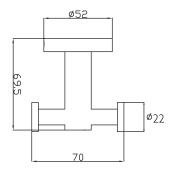
SHELF GLASS (7)729020 Chrome | (7)729028 Black



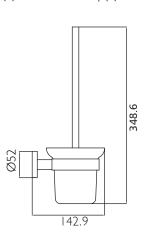
TOWEL BAR/RAIL (7)729017 Chrome | (7)729025 Black



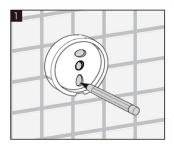
ROBE HOOK DOUBLE (7)729016 Chrome | (7)729024 Black

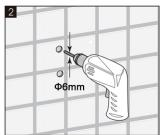


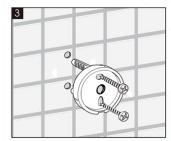
TOILET BRUSH HOLDER (7)729021 Chrome | (7)729029 Black

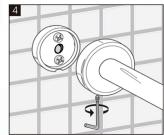


Issue date: 20/3/2020, Revision Number: V 1.0









CARE & MAINTENANCE

Our bathroom products have been designed and manufactured using advanced techniques which assure durability and superior quality.

- To preserve the superior finish! and avoid blemishes, products should only be cleaned with water and a mild soap, then polished dry with a soft cloth.
- Never use abrasive or chemical cloths or cleaners, especially those that may contain acids or solvents.
- Regular cleaning will ensure that the superior finish of your bathroom product will be at its best always.
- If these instructions are followed you can be assured that the superior finish will last for many years to come.

Warranty Contact Details:

Raymor is distributed in NewZealand by Fletcher Distribution Ltd. exclusively for Mico and PlaceMakers. Raymor Sanitaryware PO Box 4641 58 Hazeldean Road, Addington, Christchurch 8140 www.raymor.co.nz