

FEATURES:

- Clean air approved mid-size convection wood fire
- Warm air is convected around the room, combined with radiated heat
- Ideal for better insulated homes and various ceiling heights
- Flush-mount matt black design, 6mm steel
- Vermiculite brick lined firebox
- · Multi-burn firebox helps glass remain clear

SPECIFICATIONS:

- Estimated maximum heat output: 15kW
- Heats area up to 190m² (typically up to three standard rooms)
- Average emission rate: 0.51g/kg
- Overall average efficency: 69%
- ECAN Authorisation No. 142832



KWF295-6937



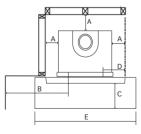




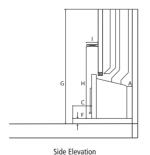




INSTALLATION CLEARANCES:

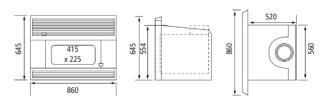






Minimum Installation Clearances (mm)								Maximum Installation Clearances (mm)
Α	В	С	D	Е	F	G	Н	1
25	500	300	200	840	59	2000	1200	160

DIMENSIONS (mm):



RECOMMENDED FLUE KITS:

Inbuilt Flue Kit (For Masonry Installation)	KWF298-6025
Zero Clearance Box + 600mm transition only	KWF298-7371
Zero Clearance Box + Flue 3.6m	KWF298-7374

Flue kits including Zero Clearance Box tested to AS/NZS2918 Appendix B report no. 0336. Components tested to Appendix F report number 16/2801.