# **HEAT-FAN-LIGHT SYSTEMS**

These multi-function Heat-Fan-Light systems are designed to meet the higher operational demands of both small and large bathrooms. Fans incorporate a unique anti-condensate design and efficient LED centre lamps. All systems are supplied with duct, grille and wall switch. 5 year warranty.

Designer SATIN	Duct	Fan Type	Max. Fan Watts		Air Fan mance	Heat Lamps	Fascia (	Order Code	
Low Profile	(mm)	r un typo	(W)	(l/s)	(m³/hr)	nout Lumpo	russiu		
0000	125	Centrifugal	1138	84	303	4 x 275W	White	FAN6882	
	120	ochinidgai	1150	04	505	4 X 27 5 W	Silver	FAN6883	
<b>ROB</b>	125	Centrifugal	588	75	270	2 x 275W	White	FAN6880	
	120	Centinuyai	000	75	270	2 X 27 3 W	Silver	FAN6881	
Pro-Series	Duct	Fan Type	Max. Fan Watts		Air Fan mance	Heat Lamps	Fascia	Order Code	
Low Profile	(mm)	T an Type	(W)	(l/s)	(m³/hr)		Tussia		
	125	Centrifugal	1180	60	216	4 x 275W	White	FAN0995	
60	125	Centrifugal	635	50	180	2 x 275W	White	FAN0940	
Classic	Duct (mm) Fan Type	Max. Fan Watts	Free Air Fan Performance		Heat Lamps	Fascia	Order Code		
Standard Profile	(mm)	T an Type	(W)	(l/s)	(m³/hr)	neat Lamps	1 43014		
000	100	Centrifugal	670	35	126	2 x 275W	White	FAN2162	

Note: Installed system performance is always influenced by duct length and layout

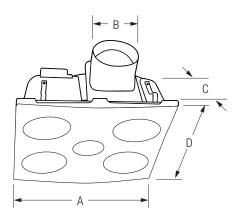
#### **Replacement Lamps**

Description	Chrome
275W Heat Lamp	LHT0081
LED Replacement Lamp for SATIN Units	LHT1107
LED Replacement Lamp for Pro-Series and Classic Units	LHT0211

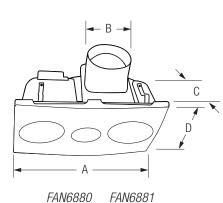
## **HEAT-FAN-LIGHT SYSTEMS**

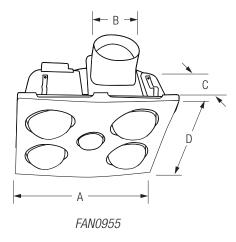
### **Dimensions (mm)**

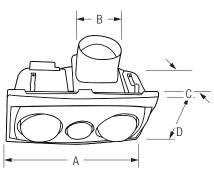
Model	Cut-Out Size	Α	В	C	D
FAN6882 FAN6883	320 x 320	370	125	210	370
FAN6880 FAN6881	375 x 202	419	125	198	244
FAN0995	300 x 300	338	120	170	338
FAN0940	390 x 220	435	120	185	260
FAN2162	390 x 220	450	100	195	250



FAN6882 FAN6883







FAN0940 FAN2162

### Technical

Model	FAN6882 FAN6883	FAN6880 FAN6881	FAN0995	FAN0940	FAN2162
Supply		220-240	V AC, 50Hz	·	
Light	LED 4000K	LED 4000K	LED 3000K	LED 3000K	LED 3000K
Light Wattage	10W	10W	4.5W	4.5W	8W
Switch Plate	4-Way (supplied)	3-Way (supplied)	4-Way (supplied)	3-Way (supplied)	3-Way (supplied)
Max. Operating Temp	40°C	40°C	40°C	40°C	40°C
IP Rating	IPX4	IPX4	IPX4	IPX4	IPX4
Exterior Grille	125mm Fixed Louvre	125mm Fixed Louvre	125mm Eggcrate	125mm Eggcrate	100mm Eggcrate
Duct	3m x 125mm	3m x 125mm	3m x 125mm	3m x 125mm	3m x 100mm

Manrose Heat-Fan-Light systems have been tested to the downlight standard AS/NZS60598.2.2 Amendment A and are all classified as CA135.

