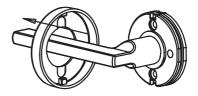
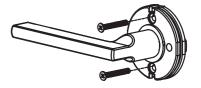
S Range Dummy Handle Installation Instructions

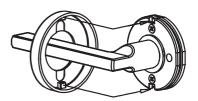
Remove cover plate from lever



Ensuring the position of handle is right, insert the two screws to tighten firmly.



Place the cover over the handle and onto the base so that it finishes flush against the door.



Installation Template

